# **TOSHIBA**

## Leading Innovation >>>

# MG04ACA SERIES ENTERPRISE CAPACITY HDD

The MG04ACA Enterprise Capacity HDD models provide capacities up to 6 TB<sup>[1]</sup> and 7,200 rpm performance, in a robust design engineered for nearline business-critical workloads.

The MG04ACA series utilizes industry-standard 3.5-inch<sup>[2]</sup> 26.1mm height form factor and Advanced Format sector technologies for optimum capacity and data reliability. 512e models support Toshiba Persistent Write Cache<sup>[3]</sup> technology which helps enhance performance with handling data in the event of a sudden loss of power. Equipped with SATA 6.0 Gbit/s<sup>[4]</sup> interface, the Enterprise Capacity MG04ACA models help save rack space and reduce the footprint and operational burden of business critical servers and storage systems.



512e or 4Kn Advanced Format sector technology models are available. 4Kn models (MG04ACAxxxA) offer optimum performance and compatibility with the 4K applications and operating environments. 512e models (MG04ACAxxxE) provide support for legacy applications and operating environments that require 512B sector lengths.

#### KEY FEATURES

- Industry Standard 3.5-inch 26.1 mm Height Form Factor
- Large-Capacity (6 / 5 / 4 / 3 / 2 TB models)
- 7,200 rpm Performance
- SATA 6.0 Gbit/s Interface
- 550 Total TB Transferred per Year Workload Rating
- 512e or 4Kn Advanced Format Sector Technology
- (512e Model and 6TB Model) Introducing Toshiba Persistent Write Cache Technology with PLP<sup>[5]</sup> for Data-Loss Protection in Sudden Power-Loss Events

#### APPLICATIONS

- Engineered for Mid-line / Nearline Business Critical Workloads
- Tier 2 Business-Critical Servers and Storage Systems
- Servers Supporting Application Workloads that Benefit from High Capacity per Spindle
- Capacity-Optimized Data Center Storage Systems

## SPECIFICATIONS (TABLE 1)

Model Number		MG04ACA600A MG04ACA600E	MG04ACA500A MG04ACA500E	MG04ACA50DA MG04ACA50DE
Interface		SATA-2.	6/3.0 (1.5Gbit/s, 3.0Gbit/s, 6	.0Gbit/s)
Formatted Capac	city	6 TB	5 TB	5 TB
	Interface Speed		6.0 Gbit/s Max.	
	Rotation Speed		7,200 rpm	
Performance	Average Latency Time	4.17 ms		
	Buffer Size	128 MiB <sup>[6]</sup>		
	Internal Transfer Speed (Max.)	205 MiB/s		
Logical Data	MG04ACAxxxA	HOST: 4,096 B / DISK: 4,096 B HOST: 512 B / DISK: 4,096 B		В
Block Length	MG04ACAxxxE (Emulation)			3
Supply Voltage	Allowable Voltage	12 V + 5% / 5 V + 5% <sup>[7]</sup>		
Power	Read / Write	11.3 W		
Consumption	Low Power Idle	6.0 W Typ		
Acoustics	Idle	34 dB Ave.	31 dB Ave.	34 dB Ave.
(Sound Power)	Random Seek	35 dB Ave.	34 dB Ave.	35 dB Ave.



#### SPECIFICATIONS (TABLE 2)

Model Number		MG04ACA400A MG04ACA400E	MG04ACA300A MG04ACA300E	MG04ACA200A MG04ACA200E
Interface		SATA-2.	6/3.0 (1.5Gbit/s, 3.0Gbit/s, 6	.0Gbit/s)
Formatted Capac	city	4 TB	3 TB	2 TB
	Interface Speed		6.0 Gbit/s Max.	
	Rotation Speed		7,200 rpm	
Performance	Average Latency Time	4.17 ms		
	Buffer Size	128 MiB <sup>[6]</sup>		
	Internal Transfer Speed (Max.)	185 MiB/s 175 MiB/s		175 MiB/s
Logical Data	MG04ACAxxxA	HOST: 4,096 B / DISK: 4,096 B		
Block Length	MG04ACAxxxE (Emulation)	HOST: 512 B / DISK: 4,096 B		3
Supply Voltage	Allowable Voltage	12 V + 5% / 5 V + 5% <sup>[7]</sup>		
Power	Read / Write	11.3 W 6.0 W Typ.		
Consumption	Low Power Idle			
Acoustics	Idle	31 dB Ave.	31 dB Ave.	31 dB Ave.
(Sound Power)	Random Seek	34 dB Ave.	34 dB Ave.	34 dB Ave.

<sup>[1]</sup> Definition of capacity: Toshiba defines a megabyte (MB) as 1,000,000 bytes, a gigabyte (GB) as 1,000,000,000 bytes and a terabyte (TB) as 1,000,000,000,000 bytes. A computer operating system, however, reports storage capacity using powers of 2 for the definition of 1GB = 230 = 1,073,741,824 bytes and therefore shows less storage capacity. Available storage capacity (including examples of various media files) will vary based on file size, formatting, settings, software and operating system, such as Microsoft Operating System and/or pre-installed software applications, or media content. Actual formatted capacity may vary.

<sup>[2] &</sup>quot;2.5-inch" and "3.5-inch" mean the form factor of HDDs or SSDs. They do not indicate drive's physical size.

<sup>[3]</sup> PWC with PLP is a function to handle the write data that the drive reports "Normal completion" to the host but not being stored to hard disk media yet. The write data may be written to the commanded LBA on the hard disk media. The un-written data to hard disk media is stored to Flash memory using back up power by PLP when the power supply to the drive suddenly is shut down. And, after PLP operation, it may be required more time to start up the drive than in case of normal shutdown. 1) PLP does not secure data in the mode of all the power shutdowns. When power supplies other than recommended procedure are intercepted, data might be lost. 2) In the power shutdown before it reports on the Write completion, data not anticipated might be lost.

<sup>[4]</sup> Read and write speed may vary depending on the host device, read and write conditions, and file size.

<sup>[5]</sup> PLP supports to record data in buffer memory to hard disk media utilizing back electromotive force along with media rotation inertia in case of sudden supply shut

<sup>[6]</sup> A kibibyte (KiB) means 2<sup>10</sup>, or 1,024 bytes, a mebibyte (MiB) means 2<sup>20</sup>, or 1,048,576 bytes, and a gibibyte (GiB) means 2<sup>30</sup>, or 1,073,471,824 bytes.

<sup>[7]</sup> Make sure the value is not less than -0.3V DC (less than -0.6V, 0.1ms) when turning on or off the power.



#### ENVIRONMENTAL LIMITS

	Item	Specification
	Operating <sup>[8]</sup>	5 °C to 55 °C
Temperature	Non-Operating	- 40 °C to 70 °C
	Gradient	20 °C/h or less
Llumiditu	Operating	5 % to 90 % R.H. (No condensation)
Humidity	Non-Operating	5 % to 95 % R.H. (No condensation)
Charle	Operating	686 m/s <sup>2</sup> {70 G} (2 ms duration)
Shock	Non-Operating	2,940 m/s <sup>2</sup> {300 G} (2 ms duration)
Vibration	Operating	7.35 m/s $^2$ {0.75 G} (5 to 300Hz) 2.45 m/s $^2$ {0.25 G} (300 to 500Hz)
7101011	Non-Operating	49 m/s <sup>2</sup> {5 G} (5 to- 500Hz)
A I titu da	Operating	- 305 m to +3,048 m {-1,000 to +10,000 feet}
Altitude	Non-Operating	- 305 m to +12,192 m {-1,000 to +40,000 feet}

#### > ENVIRONMENTAL FEATURE

Model Number	MG04ACAxxxA / MG04ACAxxxE MG04ACA50DA / MG04ACA50DE
RoHS <sup>[9]</sup>	Compatible
Halogen free <sup>[10]</sup>	Yes
Antimony free <sup>[10]</sup>	Yes

<sup>[8]</sup> The temperature of the enclosure surface must be kept under 60 °C at any moment.

<sup>[9]</sup> Toshiba Semiconductor & Storage Products Company defines "RoHS-Compatible" products as products that either (i) contain no more than a maximum concentration value of 0.1% by weight in Homogeneous Materials for lead, mercury, hexavalent chromium, polybrominated biphenyls (PBBs) and polybrominated diphenyl ethers (PBDEs) and of 0.01% by weight in Homogeneous Materials for cadmium; or (ii) fall within any of the application exemptions set forth in the Annex to the RoHS Directive (Directive 2011/65/EC of the European Parliament and of the Council of 2011 on the restriction of the use of certain hazardous substances in electrical and electronic equipment). "Homogeneous Material" means a material of uniform composition that cannot be mechanically disjointed (meaning separated, in principle, by mechanical actions such as unscrewing, cutting, crushing, grinding and/or abrasive processes) into different materials. Examples of "Homogeneous Materials" would be individual types of plastics, ceramics, glass, metals, alloys, paper, board, resins and coatings.

[10] Toshiba Semiconductor & Storage Products Company defines halogen-free and antimony-free SSD and HDD products as those meeting all of the following

<sup>[10]</sup> Toshiba Semiconductor & Storage Products Company defines halogen-free and antimony-free SSD and HDD products as those meeting all of the following requirements: (a) containing bromine (Br) and chlorine (Cl) at no more than 900 parts per million (ppm) by weight for each element, and containing bromine and chlorine in an aggregate amount not exceeding 1500 ppm by weight; and (b) containing no more than 1000 ppm antimony (Sb) by weight. For the avoidance of doubt, Halogen-Free/Antimony-Free SSD or HDD products may not be entirely free of bromine, chlorine, or antimony, and may contain other element of the halogen family.



#### > RELIABILITY

Model Number	MG04ACAxxxA / MG04ACAxxxE MG04ACA50DA / MG04ACA50DE	
MTTF [11]	1,400,000 hours	
AFR (Annual Failure Rate)	0.626 %	
Non-recoverable Error Rate	10 error per 10 <sup>16</sup> bits read	
Load / Unload	600,000 times (Max.)	
Availability	24 hours/day, 7 days/week	
Rated Annual Workload (Total TB Transferred per Year, R/W)	550 TB/year	
POH (Power On Hours per Year) <sup>[12]</sup>	8,760 hours	

#### MODEL NUMBERS

Model Number	Interface	Formatted Capacity	Sector Format
MG04ACA600A	SATA-2.6/3.0	6 TB	4Kn
MG04ACA500A	SATA-2.6/3.0	5 TB	4Kn
MG04ACA50DA	SATA-2.6/3.0	5 TB	4Kn
MG04ACA400A	SATA-2.6/3.0	4 TB	4Kn
MG04ACA300A	SATA-2.6/3.0	3 TB	4Kn
MG04ACA200A	SATA-2.6/3.0	2 TB	4Kn
MG04ACA600E	SATA-2.6/3.0	6 TB	512e
MG04ACA500E	SATA-2.6/3.0	5 TB	512e
MG04ACA50DE	SATA-2.6/3.0	5 TB	512e
MG04ACA400E	SATA-2.6/3.0	4 TB	512e
MG04ACA300E	SATA-2.6/3.0	3 TB	512e
MG04ACA200E	SATA-2.6/3.0	2 TB	512e

<sup>[11]</sup> MTTF (Mean Time to Failure) is not a guarantee or estimate of product life; it is a statistical value related to mean failure rates for a large number of products which may not accurately reflect actual operation. Actual operating life of the product may be different from the MTTF.

[12] POH: 24 hours/day, 7 days/week, average HDA surface temperature: 40°C or less, workload: up to 550 TB/year, which is defined as the amount of data written,

read or verified by commands from host system



## > SAFETY / EMI STANDARDS

Title	Description	Region
UL (Underwriters Laboratories)	UL 60950-1, 2nd Edition, 2011-12-19	USA
CSA (Canadian Standard Association)	CAN/CSA-C22.2 No.60950-1-07 2nd Edition.	Canada
TÜV (Technischer Überwachungs Verein)	EN 60950-1:2006+A11+A1+A12	Germany
BSMI (Bureau of Standards, Metrology and Inspection)	CNS 13438 (CISPR Pub. 22 Class B):D33003	Taiwan
MSIP (Ministry of Science, ICT & Future Planning)	電磁波障害防止基準 KN22, KN24 (CISPR Pub. 22 Class B) (Note)	Korea
ACMA (Australian Communications and Media Authority)	AS/NZS CISPR22	Australia

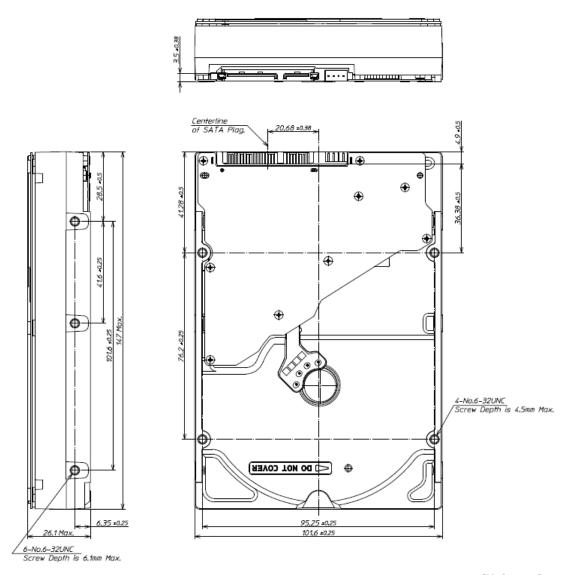
(Note) Marks of KC	MG04ACA600E	
Made in Japan	1. 기기의 명칭(모델명) : MG04ACA600E 2. 인증먼호 : MSIP-REM-TSD-MG 3. 인증받은 자의 상호 : TOSHIBA CORPORA 4. 제조단일일 : 2014-10 5. 제조자 / 제조국가 : TOSHIBA CORPORA	TION
Made in Philippines	1. 기기의 명칭(모델명): MG04ACA600E 2. 인증번호: MSIP-REM-TSD-MG 3. 인증받은 자의 상호: TOSHIBA CORPORA 4. 제조년일일: 2014-10 5. 제조자 / 제조국가: TOSHIBA CORPORA	ATION

(Note) Marks of KC	MG04ACA500E	
Made in Japan	1. 기기의 명청(모델명): MG04ACA500E 2. 인증번호: MSIP-REM-TSD-MG04ACP500E 3. 인증받은 자의 상호: TOSHIBA CORPORATION 4. 제조년월일: 2013-10 5. 제조자 / 제조국가: TOSHIBA CORPORATION / 일본	1
Made in Philippines	1. 기기의 명칭(모델명): MG04ACA500E 2. 인증번호: MSIP-REM-TSD-MG04ACP500E 3. 인증받은 자의 상호: TOSHIBA CORPORATION 4. 제조년월일: 2013-10 5. 제조자 / 제조국가: TOSHIBA CORPORATION / 필리핀	J



#### MECHANICAL SPECIFICATIONS

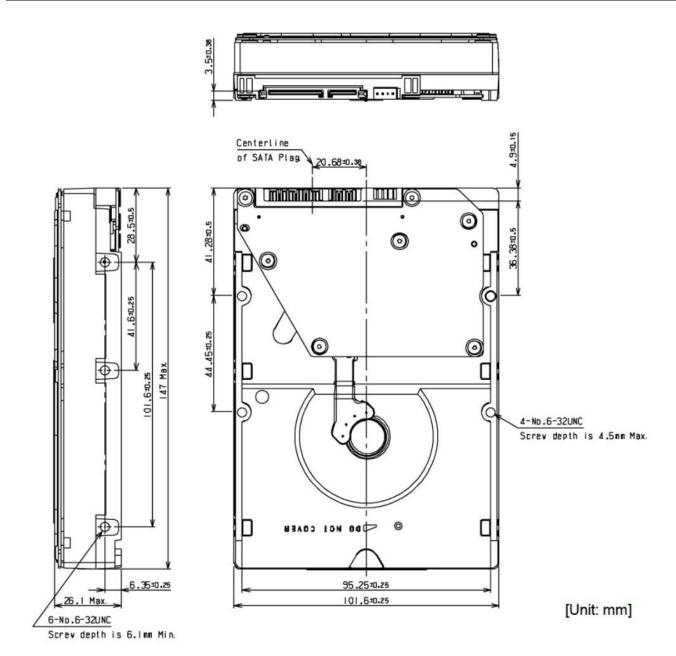
Model Number	MG04ACA600A / MG04ACA600E MG04ACA50DA / MG04ACA50DE
Width	101.6 mm ±0.25 mm
Height	26.1 mm Max.
Length	147 mm Max.
Weight	770 g Max.



[Unit: mm]

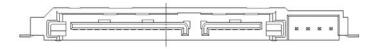


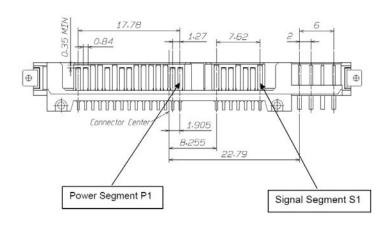
Model Number	MG04ACA500A / MG04ACA500E MG04ACA400A / MG04ACA400E MG04ACA300A / MG04ACA300E MG04ACA200A / MG04ACA200E	
Width	101.6 mm ±0.25 mm	
Height	26.1 mm Max.	
Length	147 mm Max.	
Weight	720 g Max.	





## > INTERFACE CONNECTOR







Interface Connector (SATA Plug) Signal Allocation: CN1				
	S1	GND	2 <sup>nd</sup> Mate	
	S2	A+	Differential Pair A from PHY	
0: 1	S3	A-		
Signal Segment	S4	GND	2 <sup>nd</sup> Mate	
Cogmon	S5	B-	Differential Pair B from PHY	
	S6	B+		
	S7	GND	2 <sup>nd</sup> Mate	
		Signal Segment	"L"	
		Central Connector F	Polarizer	
		Power Segment	t "L"	
	P1	V33	3.3 V Power (Unused)	
	P2	V33	3.3 V Power (Unused)	
	P3	V33	3.3 V Power Pre-Charge 2 <sup>nd</sup> Mate (Unused)	
	P4	GND	1 <sup>st</sup> Mate	
	P5	GND	2 <sup>nd</sup> Mate	
	P6	GND	2 <sup>nd</sup> Mate	
	P7	V5	5 V Power Pre-Charge 2 <sup>nd</sup> Mate	
Power	P8	V5	5 V Power	
Segment	P9	V5	5 V Power	
	P10	GND	2 <sup>nd</sup> Mate	
	P11 <sup>[13]</sup>	Spin/ACT	-Staggered Spin-up Mode Detect (Input) -Activity LED Drive (Output)	
	P12	GND	1 <sup>st</sup> Mate	
	P13	V12	12 V Power Pre-Charge 2 <sup>nd</sup> Mate	
	P14	V12	12 V Power	
	P15	V12	12 V Power	
Power Segment Key				

[13] Reference 3.3.3.1 Power Segment Pin 11 of the MG04ACA Product Specification. Notice: This drive uses 5V and 12V power. 3.3V power is not used. HDA (Head Disk Assembly) and DC ground (ground pins on interface) are connected electrically each other.



# > COMMAND TABLE (Part 1)

Op-Code	Command Name
E5h/98h	CHECK POWER MODE
B1h	DEVICE CONFIGURATION
92h	DOWNLOAD MICROCODE
90h	EXECUTE DIAGNOSTICS
E7h	FLUSH CACHE
EAh	FLUSH CACHE EXT
ECh	IDENTIFY DEVICE
E3h/97h	IDLE
E1h/95h	IDLE IMMDIATE
91h	INITIALIZE DEVICE PARAMETERS
00h	NOP
E4h	READ BUFFER
C8h	READ DMA
25h	READ DMA EXT
60h	READ FPDMA QUEUED
2Fh	READ LOG EXT
47h	READ LOG DMA EXT
C4h	READ MULTIPLE
29h	READ MULTIPLE EXT
F8h	READ NATIVE MAX ADDRESS
27h	READ NATIVE MAX ADDRESS EXT
20h	READ SECTOR(S)
24h	READ SECTOR(S) EXT
40h	READ VERIFY SECTOR(S)
42h	READ VERIFY SECTOR(S) EXT



# > COMMAND TABLE (Part 2)

Op-Code	Command Name
1xh	RECALIBRATE
F1h	SECURITY SET PASSWORD
F2h	SECURITY UNLOCK
F3h	SECURITY ERASE PREPARE
F4h	SECURITY ERASE UNIT
F5h	SECURITY FREEZE LOCK
F6h	SECURITY DISABLE PASSWORD
7xh	SEEK
EFh	SET FEATURES
F9h	SET MAX
37h	SET MAX ADDRESS EXT
C6h	SET MULTIPLE MODE
E6h/99h	SLEEP
B0h	SMART Function Set
E2h/96h	STANDBY
E0h/94h	STANDBY IMMEDIATE
E8h	WRITE BUFFER
CAh	WRITE DMA
35h	WRITE DMA EXT
3Dh	WRITE DMA FUA EXT
61h	WRITE FPDMA QUEUED
3Fh	WRITE LOG EXT
57h	WRITE LOG DMA EXT
C5h	WRITE MULTIPLE
39h	WRITE MULTIPLE EXT
CEh	WRITE MULTIPLE FUA EXT
30h	WRITE SECTOR(S)
34h	WRITE SECTOR(S) EXT
45h	WRITE UNCORRECTABLE EXT
3Ch	WRITE VERIFY



#### RESTRICTIONS ON PRODUCT USE

- Toshiba Corporation, and its subsidiaries and affiliates (collectively "TOSHIBA"), reserve the right to make changes to the information in this document, and related hardware, software and systems (collectively "Product") without notice.
- This document and any information herein may not be reproduced without prior written permission from TOSHIBA. Even with TOSHIBA's written permission, reproduction is permissible only if reproduction is without alteration/omission.
- Though TOSHIBA works continually to improve Product's quality and reliability, Product can malfunction or fail. Customers are responsible for complying with safety standards and for providing adequate designs and safeguards for their hardware, software and systems which minimize risk and avoid situations in which a malfunction or failure of Product could cause loss of human life, bodily injury or damage to property, including data loss or corruption. Before customers use the Product, create designs including the Product, or incorporate the Product into their own applications, customers must also refer to and comply with (a) the latest versions of all relevant TOSHIBA information, including without limitation, this document, the specifications, the data sheets and application notes for Product and the precautions and conditions set forth in the "TOSHIBA Semiconductor Reliability Handbook" and (b) the instructions for the application with which the Product will be used with or for. Customers are solely responsible for all aspects of their own product design or applications, including but not limited to (a) determining the appropriateness of the use of this Product in such design or applications; (b) evaluating and determining the applicability of any information contained in this document, or in charts, diagrams, programs, algorithms, sample application circuits, or any other referenced documents; and (c) validating all operating parameters for such designs and applications. TOSHIBA ASSUMES NO LIABILITY FOR CUSTOMERS' PRODUCT DESIGN OR APPLICATIONS.
- PRODUCT IS NEITHER INTENDED NOR WARRANTED FOR USE IN EQUIPMENTS OR SYSTEMS THAT REQUIRE EXTRAORDINARILY
  HIGH LEVELS OF QUALITY AND/OR RELIABILITY, AND/OR A MALFUNCTION OR FAILURE OF WHICH MAY CAUSE LOSS OF HUMAN
  LIFE, BODILY INJURY, SERIOUS PROPERTY DAMAGE AND/OR SERIOUS PUBLIC IMPACT ("UNINTENDED USE"). Except for specific
  applications as expressly stated in this document, Unintended Use includes, without limitation, equipment used in nuclear facilities, equipment
  used in the aerospace industry, medical equipment, equipment used for automobiles, trains, ships and other transportation, traffic signaling
  equipment, equipment used to control combustions or explosions, safety devices, elevators and escalators, devices related to electric power, and
  equipment used in finance-related fields. IF YOU USE PRODUCT FOR UNINTENDED USE, TOSHIBA ASSUMES NO LIABILITY FOR
  PRODUCT. For details, please contact your TOSHIBA sales representative.
- · Do not disassemble, analyze, reverse-engineer, alter, modify, translate or copy Product, whether in whole or in part.
- Product shall not be used for or incorporated into any products or systems whose manufacture, use, or sale is prohibited under any applicable laws or regulations.
- The information contained herein is presented only as guidance for Product use. No responsibility is assumed by TOSHIBA for any infringement
  of patents or any other intellectual property rights of third parties that may result from the use of Product. No license to any intellectual property
  right is granted by this document, whether express or implied, by estoppel or otherwise.
- ABSENT A WRITTEN SIGNED AGREEMENT, EXCEPT AS PROVIDED IN THE RELEVANT TERMS AND CONDITIONS OF SALE FOR
  PRODUCT, AND TO THE MAXIMUM EXTENT ALLOWABLE BY LAW, TOSHIBA (1) ASSUMES NO LIABILITY WHATSOEVER, INCLUDING
  WITHOUT LIMITATION, INDIRECT, CONSEQUENTIAL, SPECIAL, OR INCIDENTAL DAMAGES OR LOSS, INCLUDING WITHOUT
  LIMITATION, LOSS OF PROFITS, LOSS OF OPPORTUNITIES, BUSINESS INTERRUPTION AND LOSS OF DATA, AND (2) DISCLAIMS
  ANY AND ALL EXPRESS OR IMPLIED WARRANTIES AND CONDITIONS RELATED TO SALE, USE OF PRODUCT, OR INFORMATION,
  INCLUDING WARRANTIES OR CONDITIONS OF MERCHANTABILITY, FITNESS FOR A PARTICULAR PURPOSE, ACCURACY OF
  INFORMATION, OR NONINFRINGEMENT.
- Do not use or otherwise make available Product or related software or technology for any military purposes, including without limitation, for the
  design, development, use, stockpiling or manufacturing of nuclear, chemical, or biological weapons or missile technology products (mass
  destruction weapons). Product and related software and technology may be controlled under the applicable export laws and regulations
  including, without limitation, the Japanese Foreign Exchange and Foreign Trade Law and the U.S. Export Administration Regulations. Export and
  re-export of Product or related software or technology are strictly prohibited except in compliance with all applicable export laws and regulations.
- Please contact your TOSHIBA sales representative for details as to environmental matters such as the RoHS compatibility of Product. Please
  use Product in compliance with all applicable laws and regulations that regulate the inclusion or use of controlled substances, including without
  limitation, the EU RoHS Directive. TOSHIBA ASSUMES NO LIABILITY FOR DAMAGES OR LOSSES OCCURRING AS A RESULT OF
  NONCOMPLIANCE WITH APPLICABLE LAWS AND REGULATIONS.