# TOSHIBA

Leading Innovation >>>

#### User's guide for TC62D749CFG evaluation board

There is TC62D748 as an output switching standard-speed version of this product.

#### Introduction

The TC62D749CFG is a constant-current driver for LED and LED display lighting applications.

The output current from each of the 16 outputs is programmable via a single external resistor.

The TC62D749CFG contains a 16-channel shift register, a 16-channel latch, a 16-channel AND gate and a 16-channel constant-current output.

Fabricated with a CMOS process, the TC62D749CFG allows high-speed data transfer. It operates with a 3.3- or 5-V power supply.

#### Features


• Supply voltages

 $V_{DD} = 3.0 \text{ V to } 5.0 \text{ V}$ 

• 16-output built-in

- Output current setup range : IOUT = 1.5 to 90 mA
- Constant current output accuracy (@  $R_{EXT} = 1.2 \text{ k}\Omega$ ,  $V_{OUT} = 1.0 \text{ V}$ ,  $V_{DD} = 3.3 \text{ V}$ , 5.0 V)
  - $\pm$  S rank ; between outputs  $\pm$  1.5 % (max)
  - S rank ; between devices: ± 1.5 % (max)
  - : N rank ; between outputs ± 2.5 % (max)
  - : N rank ; between devices:  $\pm 2.5$  % (max)
- Output voltage : VOUT = 17 V (max)
- High-speed output switching  $t_{wOE} = 25 \text{ ns (min)}, t_{or} = 10 \text{ns (typ.)}, t_{of} = 10 \text{ns (typ.)}$
- I/O interface
  - I/O interface: CMOS interfaces (Schmitt trigger input)Data transfer frequency: f<sub>SCK</sub> = 25 MHz (max)
  - Operation temperature range  $T_{opr} = -40$  to 85 °C
- Power-on-reset function built-in. (When the power supply is turned on, internal data is reset)
- Package


: SSOP24-P-300-1.00B



# Contents

Introduction	1
Features	1
Contents	2
1 How to use	3
1.1 Power supply	3
1.2 Control inputs	4
2 Electrical schematic	5
3 Hardware layout	6
4 BOM	6

#### 1 How to use



LED CONNECTION PLACE

(A: Please connect the anode side of LED, C: Please connect the cathode side of LED.)

#### 1.1 Power supply 1.1.1 VDD

Please Supply the VDD to TC62D749CFG through VDD pin. TC62D749CFG uses a single VDD as its power supply. The operating supply voltage of VDD must be within the range between 3.0 V and 5.5 V.

#### 1.1.2 VLED

VLED is used as a power supply for LED lighting. VLED recommends more than LED Vf + 1V @LED current 90mA condition.

#### 1.1.3 Power On/Off Sequence

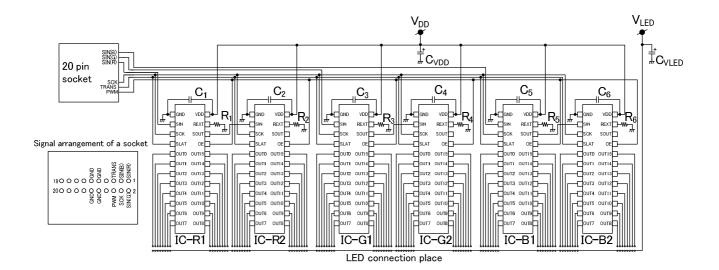
Please input a power supply by the following sequence. Step 1 : VDD input Step 2 : VLED input Step 3 : Control signals input

## **1.2 Control inputs**

The silk name of a board	A corresponding signal
SIN(R)	SIN signal for IC-R1 & IC-R2
SIN(G)	SIN signal for IC-G1 & IC-G2
SIN(B)	SIN signal for IC-B1 & IC-B2
SCK	SCK signal for all ICs
TRANS	SLAT signal
PWM	OE signal


\*Please refer to TD for the details of each signal

## **2** Electrical schematic



# <u>TOSHIBA</u>

# 3 Hardware layout



## **4 BOM**

Symbol	Remarks	Recommended Value
C1,C2,C3,C4,C5,C6	Ceramic capacitor	$0.47 \mu F$
CVDD	Electrolytic capacitor	$2.2 \mu F$
CVLED	Electrolytic capacitor	$47 \mu F$
R1,R2,R3,R4,R5,R6	Resistance	It is LED current setting resistance. LED current (A) = $1.04$ (V) $\div$ R ( $\Omega$ ) $\times$ 16.6

### **RESTRICTIONS ON PRODUCT USE**

- Toshiba Corporation, and its subsidiaries and affiliates (collectively "TOSHIBA"), reserve the right to make changes to the information in this document, and related hardware, software and systems (collectively "Product") without notice.
- This document and any information herein may not be reproduced without prior written permission from TOSHIBA. Even with TOSHIBA's written permission, reproduction is permissible only if reproduction is without alteration/omission.
- Though TOSHIBA works continually to improve Product's quality and reliability, Product can malfunction or fail. Customers are responsible for complying with safety standards and for providing adequate designs and safeguards for their hardware, software and systems which minimize risk and avoid situations in which a malfunction or failure of Product could cause loss of human life, bodily injury or damage to property, including data loss or corruption. Before customers use the Product, create designs including the Product, or incorporate the Product into their own applications, customers must also refer to and comply with (a) the latest versions of all relevant TOSHIBA information, including without limitation, this document, the specifications, the data sheets and application notes for Product and the precautions and conditions set forth in the "TOSHIBA Semiconductor Reliability Handbook" and (b) the instructions for the application with which the Product will be used with or for. Customers are solely responsible for all aspects of their own product design or applications, including but not limited to (a) determining the appropriateness of the use of this Product in such design or applications; (b) evaluating and determining the applicability of any information contained in this document, or in charts, diagrams, programs, algorithms, sample application circuits, or any other referenced documents; and (c) validating all operating parameters for such designs and applications. TOSHIBA ASSUMES NO LIABILITY FOR CUSTOMERS' PRODUCT DESIGN OR APPLICATIONS.
- PRODUCT IS NEITHER INTENDED NOR WARRANTED FOR USE IN EQUIPMENTS OR SYSTEMS THAT REQUIRE EXTRAORDINARILY HIGH LEVELS OF QUALITY AND/OR RELIABILITY, AND/OR A MALFUNCTION OR FAILURE OF WHICH MAY CAUSE LOSS OF HUMAN LIFE, BODILY INJURY, SERIOUS PROPERTY DAMAGE AND/OR SERIOUS PUBLIC IMPACT ("UNINTENDED USE"). Except for specific applications as expressly stated in this document, Unintended Use includes, without limitation, equipment used in nuclear facilities, equipment used in the aerospace industry, medical equipment, equipment used for automobiles, trains, ships and other transportation, traffic signaling equipment, equipment used to control combustions or explosions, safety devices, elevators and escalators, devices related to electric power, and equipment used in finance-related fields. IF YOU USE PRODUCT FOR UNINTENDED USE, TOSHIBA ASSUMES NO LIABILITY FOR PRODUCT. For details, please contact your TOSHIBA sales representative.
- Do not disassemble, analyze, reverse-engineer, alter, modify, translate or copy Product, whether in whole or in part.
- Product shall not be used for or incorporated into any products or systems whose manufacture, use, or sale is prohibited under any applicable laws or regulations.
- The information contained herein is presented only as guidance for Product use. No responsibility is assumed by TOSHIBA for any infringement of patents or any other intellectual property rights of third parties that may result from the use of Product. No license to any intellectual property right is granted by this document, whether express or implied, by estoppel or otherwise.
- ABSENT A WRITTEN SIGNED AGREEMENT, EXCEPT AS PROVIDED IN THE RELEVANT TERMS AND CONDITIONS OF SALE FOR PRODUCT, AND TO THE MAXIMUM EXTENT ALLOWABLE BY LAW, TOSHIBA (1) ASSUMES NO LIABILITY WHATSOEVER, INCLUDING WITHOUT LIMITATION, INDIRECT, CONSEQUENTIAL, SPECIAL, OR INCIDENTAL DAMAGES OR LOSS, INCLUDING WITHOUT LIMITATION, LOSS OF PROFITS, LOSS OF OPPORTUNITIES, BUSINESS INTERRUPTION AND LOSS OF DATA, AND (2) DISCLAIMS ANY AND ALL EXPRESS OR IMPLIED WARRANTIES AND CONDITIONS RELATED TO SALE, USE OF PRODUCT, OR INFORMATION, INCLUDING WARRANTIES OR CONDITIONS OF MERCHANTABILITY, FITNESS FOR A PARTICULAR PURPOSE, ACCURACY OF INFORMATION, OR NONINFRINGEMENT.
- Do not use or otherwise make available Product or related software or technology for any military purposes, including without limitation, for the design, development, use, stockpiling or manufacturing of nuclear, chemical, or biological weapons or missile technology products (mass destruction weapons). Product and related software and technology may be controlled under the applicable export laws and regulations including, without limitation, the Japanese Foreign Exchange and Foreign Trade Law and the U.S. Export Administration Regulations. Export and re-export of Product or related software or technology are strictly prohibited except in compliance with all applicable export laws and regulations.
- Please contact your TOSHIBA sales representative for details as to environmental matters such as the RoHS compatibility of Product. Please use Product in compliance with all applicable laws and regulations that regulate the inclusion or use of controlled substances, including without limitation, the EU RoHS Directive. TOSHIBA ASSUMES NO LIABILITY FOR DAMAGES OR LOSSES OCCURRING AS A RESULT OF NONCOMPLIANCE WITH APPLICABLE LAWS AND REGULATIONS.